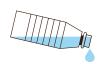
CLEAN WATER CRISIS

Ulyankulu Refugee Settlement TANZANIA



20 I.

avg. litres of water used per person per day



population of

82000



2 hrs
min. daily time
spent in queues at wells

approx. 1200 km²

Ulyankulu Refugee Settlement Western Tanzania

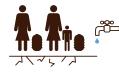


up to **2** \$ daily spent per family to pay for water

3 permanent water sources*



up to 24 km daily distance walked to get water

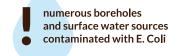


up to 8 hrs
daily time spent
in queues during dry season

1 to 3 hrs
daily time of walking towards wells

*open both during wet and dry season

up to $5 \text{ m}^3/\text{hr}$ potential of new boreholes yields





^{**}huge impact on school attendance since kids are often in charge